


Product #: 89168 Product Code: CSDL-4-LS-CS-ST-DDV



Product Details				
Watts	Selectable 8W, 10W or 13W			
Color Temp	Selectable 2700K, 3000K, 3500K, 4000K or 5000K			
Lumens	500-900			
Voltage	120-277V			
Bulb Type				
Base Type				
Dimmable	Yes (Triac/ELV or 0-10V)			
Equivalent Watts				
Amps				
Input Frequency	50/60Hz			
Length				
Size	4in			
Warranty (years)	5			
Color Selectable	Yes			
Wattage Selectable	Yes			
Filament Type				
Technology	LED			
Market	Residential, Commercial			
Applications	Commercial, office, hospitality, healthcare, retail & residential			

For Submittals			
Date			
Location			
Туре			
Project Notes			
Notes			

Product Identifiers				
Short Name	Commercial Slim Downlight Selectable			
Product Name	Commercial Slim Downlight 4in 13W Lumen Select 500-700-900lm 2700-5000K Color Selectable Smooth Trim 120-277V Dimmable TRIAC-ELV & 0-10V			
Product Id	89168			
Product Code	CSDL-4-LS-CS-ST-DDV			
UPC	807154891689			
Manufacturer	Halco Lighting Technologies			
Brand	Halco			

Packaging & Weights			
Sold in Multiples of	1		
Inner Package Size	1		
Master Carton Size	20		
Contains Single Inner Sleeve			
Weight per Item	1.05		

Certifications					
UL Listed	No				
ETL Listed	Yes				
DLC Qualified	No				
Energy Star Certified	Yes				
IC Rated	Yes				
IP Rating					
JA-8					
Title 20	No				
Title 24	Yes				
RoHs					
Certifications	ETL Listed - T24 - Energy Star - Wet Location - IC Rated Air Tight				

Performance				
Average Life	50,000			
Color Rendering Index (CRI)	90			
Power Factor	0.9			
Beam Angle	110			
Beam Type (Spread)	Wide Flood			
Light Dist. Type				
Open -Closed Rated				
Environment (wet, damp,etc)	Wet Location			
Operating Position				



Product #: 89168 Product Code: CSDL-4-LS-CS-ST-DDV

Construction				
Base Material				
Housing Material	Aluminum housing			
Finish	White			
Trim Color	White - Smooth Trim			
Trim Design				
Mount Included	Spring retention clips			
Mount Options	Recessed			
Lens	Frosted PMMA Diffuser (polymethyl methacrylate/transparent and rigid thermoplastic material)			
With Lens Guard				

Other Features				
Emergency Backup Available Yes				
Included Accessory				
Integrated Controls Available No				

Ballast Features		
Ballast Type		
Ballast Lamp Type		
Number of Lamps		
Primary Lamp		
Start Type		
Ballast Lamp Watts		
Ballast Lamp Connection		



Product #: 89168 Product Code: CSDL-4-LS-CS-ST-DDV


Related Products

Product ID	Product Code	Description
89126	DFDLS4-RT-RD-BZ	Flat Smooth Replacement Trim 4in Bronze for Slim Downlights (CSDL, FSDLS)
89120	DFDLS4-RT-RD-BK	Flat Smooth Replacement Trim 4in Black for Slim Downlights (CSDL, FSDLS)
89123	DFDLS4-RT-RD-SN	Flat Smooth Replacement Trim 4in Satin Nickel for Slim Downlights (CSDL, FSDLS)
89129	DFDLS-RP-468-RD	ProLED Select Direct Fit Slim Downlight Adjustable Rough In Pan 4inch 6inch 8inch
89102	FSDLS/EXT12	ProLED Select Direct Fit Slim Downlight Extension Cable 12in
89104	FSDLS/RP4RD	ProLED Select Direct Fit Slim Downlight Rough In Pan 4in Round



Product #: 89168 Product Code: CSDL-4-LS-CS-ST-DDV





















Description

The Commercial Slim Downlight family of fixtures are designed with the installer and end user in mind. Spring clips with remote mounted driver box eliminate the need for additional housings. Selectable color temperature and multiple technologies mean one fixture can fulfill the lighting needs for many different applications from residential to hospitality to commercial spaces.

Performance

- Field Selectable CCT (2700K, 3000K, 3500K, 4000K, 5000K)
- Field Selectable lumen output
- 120-277V, 50/60 Hz Triac/ELV and 0-10V dimming driver to 10%
- 90 CRI
- L70 Lumen maintenance > 50,000 hours
- Up to 109 lumens per watt
- 5 Year Limited Warranty

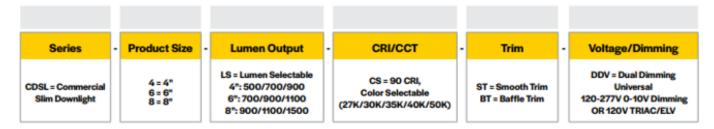
Certifications

- cETLus rated for wet locations
- Air tight certified per ASTM E283-2004
- IC rated for direct contact with insulation
- Energy Star rated
- Complies with California T24 standards
- RoHS compliant
- FCC Part 15 compliant

Construction

- Aluminum housing
- Canless design with spring retention clips and remote mounted driver box
- Edge Lit LED design with frosted PMMA diffuser
- Field selectable CCT switch
- Field selectable lumen output switch
- Remote driver box with plenum rated quick connect cord

Ordering Logic:





Product #: 89168 Product Code: CSDL-4-LS-CS-ST-DDV

Performance Table

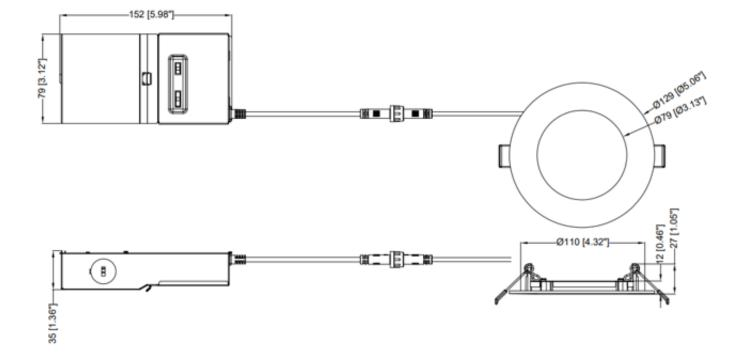
		2700K		3000К		3500K		4000K		5000K	
Product Code	Wattage	Lumen (lm)	Efficacy (lm/W)								
CSDL-4-LS-CS-ST-DDV	13	1007	76	1099	86	1136	88	1137	88	1126	87
CSDL-6-LS-CS-ST-DDV	15	1182	80	1226	84	1254	86	1272	88	1249	86
CSDL-8-LS-CS-ST-DDV	18	1579	91	1706	101	1754	103	1776	105	1745	102
CSDL-4-LS-CS-BT-DDV	13	964	75	998	77	1037	80	1050	82	1026	78
CSDL-6-LS-CS-BT-DDV	15	1104	75	1152	78	1184	81	1210	83	1173	81
CSDL-8-LS-CS-BT-DDV	18	1562	90	1646	94	1704	97	1721	99	1681	96

Specifications Table

	0001 (10 00 VV DDV	CODI CIO CO VV DDV	CODI O LO CO VV DDV		
	CSDL-4-LS-CS-XX-DDV	CSDL-6-LS-CS-XX-DDV	CSDL-8-LS-CS-XX-DDV		
Nominal Wattage	13W	15W	18W		
Delivered Lumens	500/700/900	700/900/1100	900/1100/1500		
Efficacy (lm/W)	88	88	105		
ССТ	Selectab	ole - 2700K, 3000K, 3500K, 4000	K, 5000K		
CRI		90+			
Beam Angle	110°				
L70 Lifetime (hrs)	50,000				
Voltage	120V, 50/60Hz				
Power Factor	>0.9				
Dimming	Triac/ELV and 0-10V				
Housing Material	Aluminum				
Lens	PMMA				
Operating Temperature	-20°C to 40°C				
Listings	cETLus,FCC, RoHS, Wet Location , IC Rated, Air Tight, JA8, Energy Star®				
Environment	Wet Location, IC Rated, Air Tight				
Warranty	5 Years Standard				



Product #: 89168 Product Code: CSDL-4-LS-CS-ST-DDV

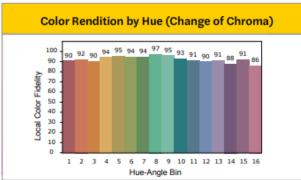


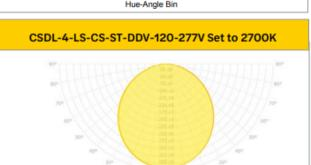


Product #: 89168 Product Code: CSDL-4-LS-CS-ST-DDV

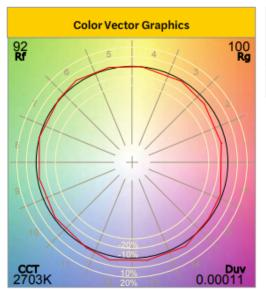
Photometrics*

89168-CSDL-4-LS-CS-ST-DDV

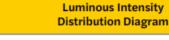


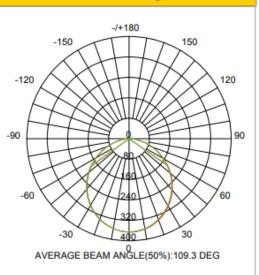


Zonal Lumen Summary					
LCS Zone	Lumens	%Fixture			
0° - 10°	35	3%			
10° - 20°	98	10%			
20° - 30°	148	15%			
30° - 40°	176	18%			
40° - 50°	181	18%			
50° - 60°	161	16%			
60° - 70°	121	12%			
70° - 80°	69	7%			
80° - 90°	17	2%			
0° - 90°	1007	100%			



Color Metrics				
RF	92			
RG	100			





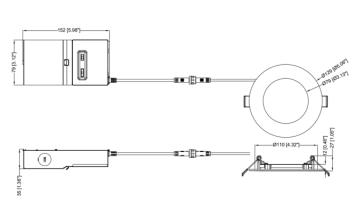
*The Diagrams and zonal lumen summaries represent each fixture at highest wattage selection and at 2700K. For complete photometry/IES files, please contact Halco lighting.



Product #: 89168 Product Code: CSDL-4-LS-CS-ST-DDV

Media Gallery





CSDL (Commercial Slim Downlight) Trims

Trim Style	Color	4in	6in	8in	
Flat Smooth					-ST (Smooth Flat) CSDL
O	Black	89120	89121	89122	p- a
	Bronze	89126	89127	89128	
	Satin Nickel	89123	89124	89125	
Recessed Baffle					-BT (Baffle) CSDL
	Black	89130	89131	89132	
	Bronze	89136	89137	89138	
	Satin Nickel	89133	89134	89135	18
Recessed Smooth					The state of the s
0	Black	89111	89112	89113	
	Bronze	89117	89118	89119	
	Satin Nickel	89114	89115	89116	